George H. Aronson, Principal **CommonWealth**

Resource Management Corporation

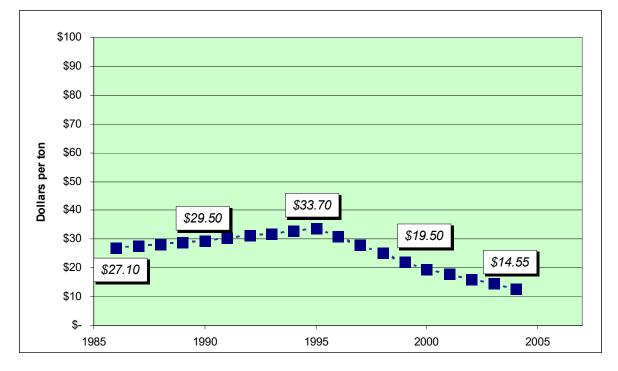
The 'Money to Burn?' Conference Boxborough, Massachusetts June 18, 2003

Approach to the Crystal Ball

- 1. Look at the past: forecasts from the 1980s and 1990s (fun with old consulting work)
- 2. Look at the theory: lessons from microeconomics (stuff we learned in school)
- 3. Look into the future

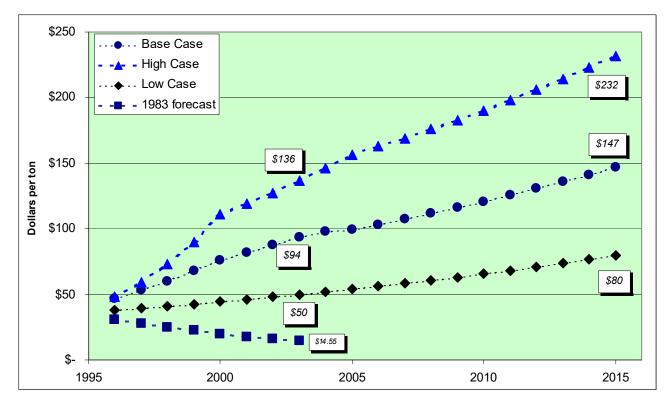
Disposal cost forecast from NESWC financing documents, April 18, 1983

Source: Official Statement for the Town of North Andover Resource Recover Bonds, page A-53 Transportation plus disposal costs for a contract community at 10 miles, current year dollars



3

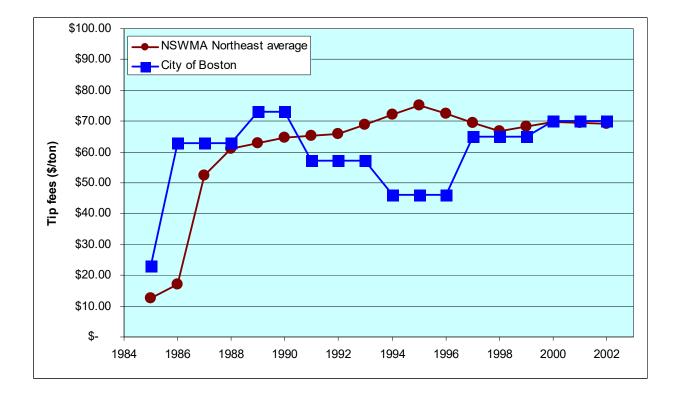
Spot market tip fee forecast provided to NESWC, summer 1995



4

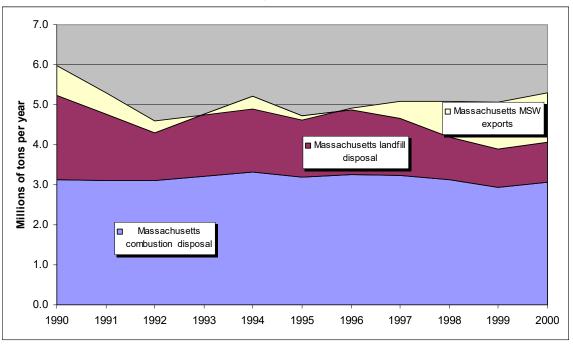
Actual tip fees, City of Boston bids and NSWMA survey data

Sources: City of Boston DPW; Waste Age, November 1, 2002



5

Disposal of Massachusetts MSW, 1990 to 2000: combustion, landfills and net exports



Source: MDEP Solid Waste Master Plans, 1990 to 2001

Lessons from micro-economics

- 1. Solid waste disposal capacity is a commodity product (like crude oil or sowbellies)
 - The disposal market is competitive
 - Information flows freely
 - The disposal service is "undifferentiated": the price and terms of service are key
 - The service can involve bi-lateral contracts or playing the spot market
 - The market involves both fundamental and technical factors
 - But there are significant barriers to entry...

Lessons from micro-economics

2. Commodity tip fees are driven by market forces (the balance of supply and demand), <u>not</u> by CPI-type cost inflation

When supply of capacity exceeds demand :

- Disposal facilities compete to acquire waste
- Tip fees fall to the <u>highest marginal disposal cost in</u> the market (but prices are <u>sticky downward</u>)

When demand for capacity exceeds supply

- Waste generators/haulers compete for capacity
- Tip fees rise to the "walk-away cost" (the <u>marginal</u> <u>cost of new market entrants</u>)

Lessons from micro-economics

- 3. To forecast market trends, forecast the forces that will drive the disposal capacity market
 - a. Demand for waste disposal capacity
 - b. Supply of waste disposal capacity
 - c. Barriers to entry
 - d. Balance of supply and demand
 - e. Marginal cost of new entrants
 - f. Market factors that override fundamentals in the short-term (tulips and dot-coms)

Forecast of market trends

- a. Local demand for disposal capacity will stay flat or fall
- b. Local supply of disposal capacity will not grow, and might shrink, due to high barriers to entry for new disposal facilities and opposition to facility expansions
- c. New capacity for exports has been developed and will continue to be developed
- d. Supply and demand are in balance if export capacity is included. The Massachusetts market will be tied to the regional disposal market. Infrastructure for regional exports will provide a buffer against the local price shocks of the 1980s and 1990 (but not against *national* price shocks)

Forecast of market trends (continued)

- e. Tip fees at local disposal facilities will be capped by the marginal cost of additional exports
- f. Market factors to watch:
 - Federal restrictions on interstate exports
 - Restrictions on imports into other states in the Northeast (Pennsylvania, New Hampshire, Rhode Island, etc.)
 - Higher transportation costs
 - Regulatory compliance costs for export infrastructure
 - New waste treatment technology that can (a) accept heterogeneous material with unknown contaminants; and (b) produce a high-value product reliably at competitive capital and operating costs